# AZEV180H

### **80 AMP POWER RELAY**

#### **FEATURES**

- Up to 80 Amp switching capability
- Wide contact gap of ≥ 3.6 mm
- Clearance and creepage of ≥ 10 mm
- 5 kV dielectric strength, 10 kV surge withstand voltage
- UL Class F insulation (155°C)
- UL: E365652





CONTACTS			
Arrangement	SPST-N.O. (1 Form A)		
Ratings (max.) standard version switched power switched current switched voltage	(resistive load) 19200VA 80 A 240 VAC		
Rated Loads UL/CUR	80A at 240 VAC, resistive, 85°C, 10k cycles		
Contact material	AgSnO <sub>2</sub> In <sub>2</sub> O <sub>3</sub> (silver tin oxide)		
Contact gap	≥ 3.6 mm		
Contact resistance Initial typical	(load contact) $\leq$ 100 mΩ (at 6V, 1A, voltage drop method ) $<$ 3 mΩ (at 6V, 1A, voltage drop method )		

COIL				
Nominal coil DC voltages	6, 9, 12, 24,			
Dropout voltage	≥ 5% of nominal coil voltage			
Holding voltage	≥ 40% of nominal coil voltage			
Coil power nominal holding power at pickup voltage	(at 23 °C) 3 W 510 mW 1.8 W			
Temperature Rise	70 K making at nom. coil voltage,and holding at 50%~70% of nom. coil voltage, 85°C			
Max. temperature	Class F insulation - 155°C (311°F)			

GENERAL DATA			
Life Expectancy mechanical electrical	(minimum operations) 1 x 10 <sup>5</sup> see UL/CUR ratings		
Operate Time	40 ms (max.) at nominal coil voltage		
Release Time	10 ms (max.) at nominal coil voltage, without coil suppression		
Dielectric Strength coil to load contacts open load contacts	(at sea level for 1 min.) 5000 V <sub>RMS</sub> 2500 V <sub>RMS</sub>		
Surge Voltage coil to contacts	10kV (at 1.2 x 50µs)		
Insulation Resistance	1000 MΩ (min.) at 23°C, 500 VDC, 50% RH		
Creepage coil to contact	≥ 10.0 mm		
Clearance coil to contact	≥ 10.0 mm		
Temperature Range operating	(at nominal coil voltage) -40°C (-40°F) to 85°C (185°F)		
Vibration resistance	0.062" (1.5 mm) DA at 10-55 Hz		
Shock	10 g		
Enclosure protection category material group flammability	RT II, flux proof IIIa UL94 V-0		
Terminals	Tinned copper alloy, P. C.		
Soldering max. temperature max. time	270 °C (518°F) 5 seconds		
<b>Dimensions</b> length width height	41.0 mm (1.61") 36.0 mm (1.42") 43.0 mm (1.69")		
Weight	95 grams (approx.)		
Compliance	UL 508, IEC 61810-1, RoHS, REACH		
Packing unit in pcs	10per plastic tube / 60 per carton box		



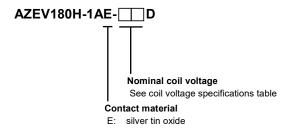
## **AZEV180H**

#### **COIL VOLTAGE SPECIFICATIONS**

Nominal Coil VDC	Must Operate VDC	Min. Holding VDC	Max. Cont. VDC	Resistance Ohm ± 10%
6	4.5	2.4	6.6	12
9	6.75	3.6	9.9	26
12	9	4.8	13.2	46
24	18	9.6	26.4	186

Note: All values at 23°C (73°F), upright position, terminals downward.

#### **ORDERING DATA**



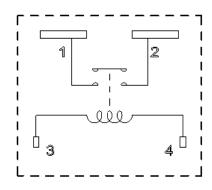
#### Example ordering data

AZEV180H-1AE-12D

Contact material: silver tin oxide,12 VDC nominal coil voltage

#### **WIRING DIAGRAMS**

Viewed towards terminals.

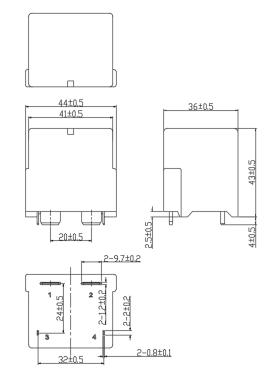


#### **NOTES**

- 1. Specifications subject to change without notice.
- 2. All values at 20°C (68°F) unless otherwise stated.
- 3. Relay may pull in with less than "Must Operate" value.
- 4. Recommended wire cross section according to IEC 61810-1 at 80A: 25mm²
- Coil suppression circuits such as diodes, etc. in parallel to the coil will lengthen the release time.

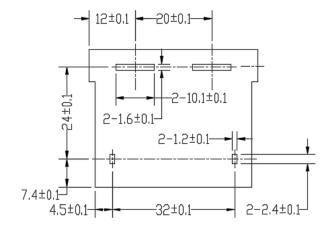
#### **MECHANICAL DATA**

Dimensions in mm. Tolerance: ±0.5mm



#### PC BOARD LAYOUT

Dimensions in mm. Tolerance:  $\pm$ 0.1mm unless otherwise stated Viewed towards terminals.



## **AZEV180H**

#### **DISCLAIMER**

This product specification is to be used in conjunction with the application notes which can be downloaded from the regional ZETTLER relay websites. The specification provides an overview of the most significant part features. Any individual applications and operating conditions are not taken into consideration. It is recommended to test the product under application conditions. Responsibility for the application remains with the customer. Proper operation and service life cannot be guaranteed if the part is operated outside the specified limits.

#### **ZETTLER GROUP**

Building on a foundation of more than a century of expertise in German precision engineering, ZETTLER Group is a world-class enterprise, engaged in the design, manufacturing, sales and distribution of electronic components. Our industry leadership is based on a unique combination of engineering competence and global scale.

For more information on other ZETTLER Group companies, please visit <u>zettler-group.com</u>. For support on this product or other ZETTLER relays, please visit one of the group sites below.

#### SITES FOR ZETTLER RELAYS

#### **NORTH AMERICA**

American Zettler, Inc. <a href="https://www.azettler.com">www.azettler.com</a> <a href="mailto:sales@azettler.com">sales@azettler.com</a>

#### **EUROPE**

Zettler Electronics, GmbH www.zettlerelectronics.com office@zettlerelectronics.com

Zettler Electronics, Poland www.zettlerelectronics.pl office@zettlerelectronics.pl

#### **CHINA**

Zettler Group, China www.zettlercn.com relay@zettlercn.com

#### **ASIA PACIFIC**

Zettler Electronics (HK) Ltd. <u>www.zettlerhk.com</u> <u>sales@zettlerhk.com</u>



www.ZETTLER-group.com page 3 of 3 2023-11-02